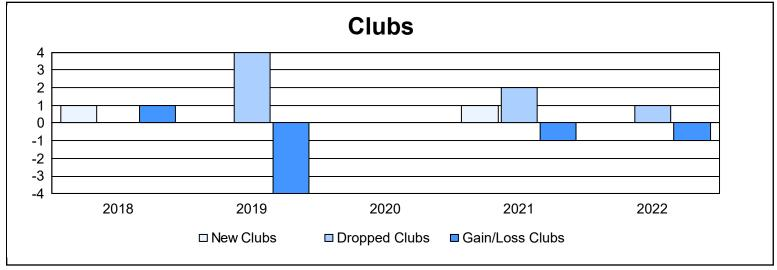
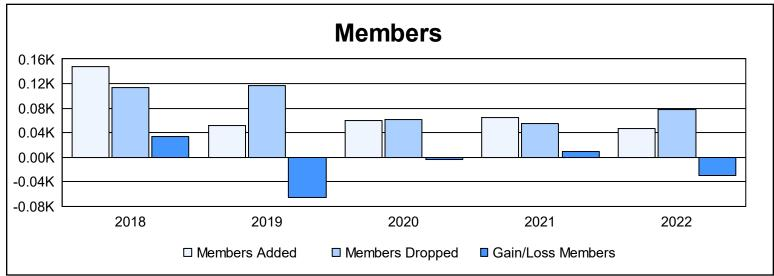
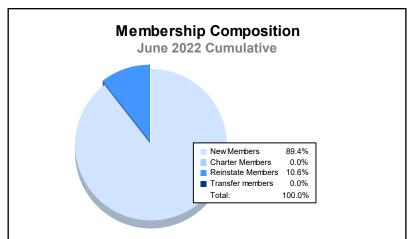
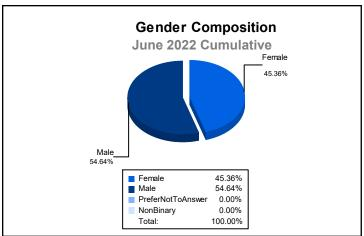
District 40 N As of June 2022 Cumulative

Year	New Clubs	Dropped Clubs	Gain/ Loss Clubs	New Members	Charter Members	Reinstate Members	Transfer Members	Total Member Added	Total Members Dropped	Gain/ Loss Members
2017-2018	1	0	1	106	31	2	8	147	113	34
2018-2019	0	4	-4	46	0	1	4	51	116	-65
2019-2020	0	0	0	43	1	9	6	59	62	-3
2020-2021	1	2	-1	40	20	4	0	64	55	9
2021-2022	0	1	-1	42	0	5	0	47	77	-30
Average	0	1	-1	55	10	4	4	74	85	-11









MBR0065 Page 2 of 2 8/10/2022 3:05:17PM